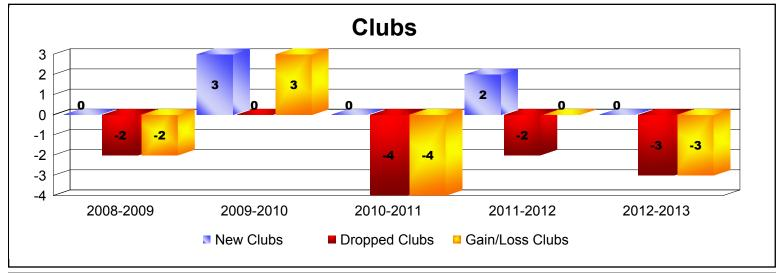
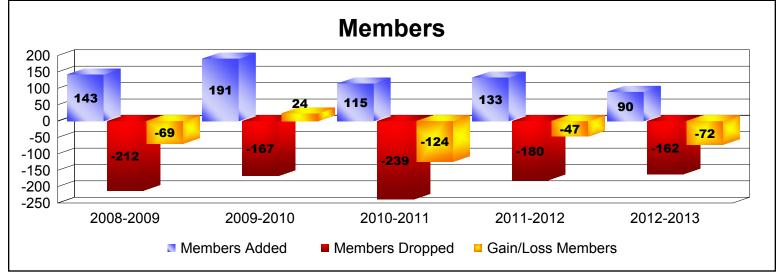
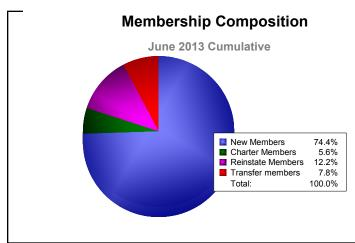
District 4 L1

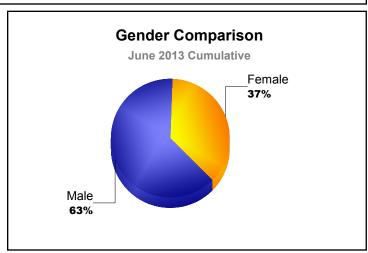
As of June 2013 Cumulative

Year	New Clubs	Dropped Clubs	Gain/ Loss Clubs	New Members	Charter Members	Reinstate Members	Transfer Members	Total Member Added	Total Members Dropped	Gain/ Loss Members
2008-2009	0	-2	-2	123	0	7	13	143	-212	-69
2009-2010	3	0	3	100	69	13	9	191	-167	24
2010-2011	0	-4	-4	83	0	12	20	115	-239	-124
2011-2012	2	-2	0	72	40	15	6	133	-180	-47
2012-2013	0	-3	-3	67	5	11	7	90	-162	-72
Average	1	-2	-1	89	23	12	11	134	-192	-58









MBR0065 Page 1 of 1 9/12/2013 11:20:42AM